## $\mathsf{K}\mathsf{A}\mathsf{R}\mathsf{I}\mathsf{Z}\mathsf{M}\mathsf{A}\mathsf{I}\mathsf{uce}$

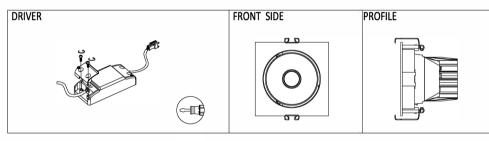
## INSTALLATION MANUAL - DEA CERES M

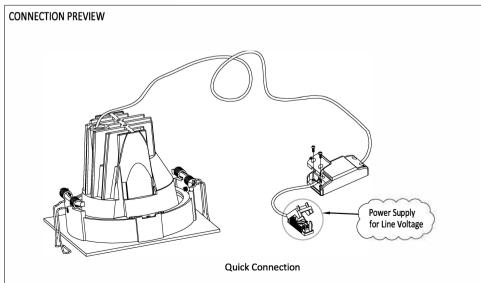
## PREPARATION:

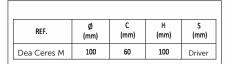
- The mains isolator on the consumer unit/fuse board must be in "OFF" position before commencing any electrical work.
- The luminaires should be mounted on a flat, smooth surface.
- With all painted / plated products some shade and finishing variation may occur, please make sure luminaires are checked before installation.
- The manufacturer reserves the right to improve the product specification without prior notice.

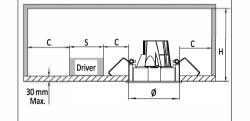


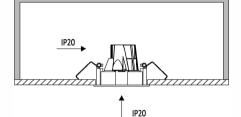
Installation must be done by a qualified electrician.

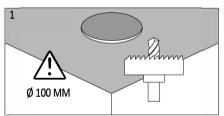


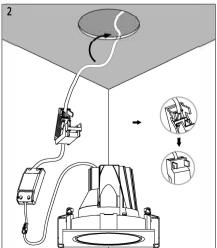


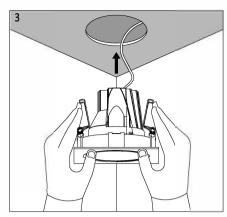


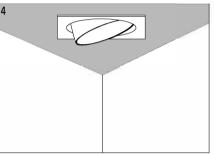


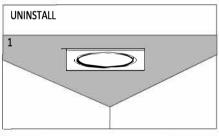


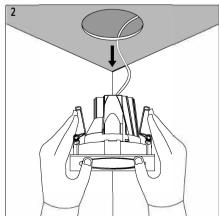












karizmaluce.com